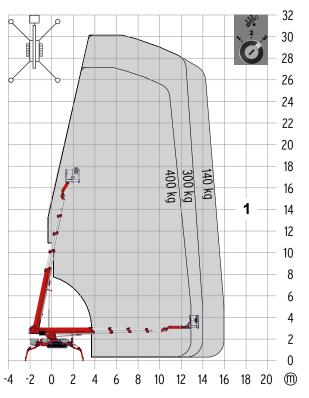
Technical data

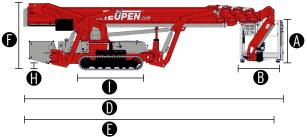


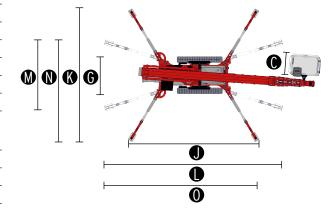


DEDECOMANCE

PERFORMANCE	
Working height, max. (300 kg / 400 kg)	30,00 m / 27,00 m
Working height, max. (both sides narrow)	25,00 m
Working height, max. (one sides narrow)	27,00 m
Platform height (300 kg / 400 kg)	28,00 m / 25,00 m
Platform height, max. (both side narrow)	23,00 m
Platform height, max. (one side narrow)	25,00 m
Horizontal outreach, max. (400 kg)	12,70 m
Horizontal outreach, max. (300 kg)	14,00 m
Horizontal outreach, max. (140 kg)	16,00 m
Horizontal outreach, max. (both sides narrow)	14,50 m
Platform capacitiy, max.	400 kg
Platform capacitiy, max. (both sides narrow)	250 kg
Jib, movable	180 °
Platform, rotatable	180 °
Turntable rotation, max.	450 °
To be jacked up on ground slope of	16,7 ° / 30,0 %
Track drive, height- and width-adjustable	24 / 22 cm
Gradeability, max.	16,7 ° / 30,0 %
Slope angle, max.	21,0 ° / 38,0 %
Travel speed, max.	3,0 km/h
MEASUREMENTS*	
Platform (height) (A)	1,10 m
Platform (length) (B)	1,20 m
Platform (width) (C)	0,80 m
Length (D)	7,70 m
Length without platform (E)	7,50 m
Height (F)	1,98 m
Width, min. (G)	1,58 m
Ground clearance, max. (H)	0,43 m
Track (length x width) (l)	1,92 x 0,25 m
Outrigger:	
wide (lenght) (J) X (wide) (K)	5,51 m / 5,60 m
narrow (lenght) (L) X (lenght) (M)	7,55 m / 2,99 m
left or right narrow (width) (N)	4,30 m
front or back narrow (lenght) (0)	6,53 m
Outrigger plate (length x width)	0,31 m x 0,22 m
WEIGHT*	
Total weight	4550 kg
Live load in travelling position	3,60 kN/m ²
Live load in working position	1,81 kN/m ²
Point load per outrigger plate, max.	32,00 kN
POWER SOURCES	·
Standard power sources:	
Electric motor	(country-specific 1-phase)
Combustion engine (Diesel)	Kubota D902 (16,1 kW / 21,6 hp)
Optional power source:	παροτά υνος (10,1 κπ / 21,0 11μ)
Battery drive (AGM)	80 V
Fuel tank capacity (Diesel engine)	39,0 I
	57 ₁ 0 1
POWER SUPPLY	







STANDARDS

country-specific, on request

Harmonised standard DIN EN 280:2016

Electric current, max.



The technical data may deviate +/- 3 % from the specified values.

* Weight and dimensions may vary depending on options and accessories.

Equipment





CHASSIS

- Powerful track drive with hydraulic braking system
- Precise manoeuvring via sensitive remote control
- White, non-marking rubber tracks with specially arranged profile for optimal
- Hydraulically height- and width-adjustable crawler track drive

STABILISATION

- Electrohydraulic stabilisation with automatic levelling and ground pressure sensor system
- Variable Outrigger system
 - wide supported
 - narrowly supported
 - left or right supported
 - front or back supported
- Outrigger pads, steel

BOOM SYSTEM

- Boom system made of steel/aluminium boom tubes
- All functions available via radio remote control
- Robust, lockable control panel
- Platform changing system
- Coming home and memory function can be stored for any point on the work diagram and the point can be accessed once more at the touch of a button
- Radio control with display, two-line

POWER SOURCE

- Electric motor (country-specific 1-phase)
- Diesel engine Kubota D902 (16,1 kW / 21,6 hp)
- Start-stop device for combustion engine via radio control

PRODUCTIVITY, SAFETY, QUALITY

- Hydraulic emergency lowering via electric pump
- Additional hydraulic drive for boom recovery via platform control
- Power socket in the platform (country-specific 1-phase)
- 2 LED headlights (drive unit)
- Detachable platform, attachment points for safety harnesses and tool tray
- Drive operation without platform possible
- Lockable storage box
- Protected, internal power track for platform control
- Hydraulic system filled with biodegradable hydraulic oil
- High-quality paint in RAL 3020 (red)
 - Hydraulic cylinders in RAL 9006 (white aluminium)
 - Engine unit & component support in RAL 9006 (white aluminium)

Trademarks of Teupen GmbH in the United States of America and many other countries. © 2021 TEUPEN Maschinenbau GmbH.

- Unlockable check valves located directly on hydraulic cylinders
- Hydraulic system protected by pressure relief valves
- Display in the control panel
- Hour meter

OPTIONS*

- Battery drive (AGM) 80 V including charging device
- Custom paintwork, one colour, according to RAL scheme
 - (except metallic coatings, signal- or special colours)
 - Custom paintwork, two colours, according to RAL scheme
 - (except metallic coatings, signal- or special colours)
- Height cut-off, 2 set points
- Water and air connection, platform

ACCESSORIES*

- Safety harness
- Track mat (2000 x 800 x 15 mm)
- 4 sliding pads (850 x 340 x 75 mm)
- Storage frame for sliding pads, lockable
- Snap hook, boom tubes
- 2 protective track covers made of high-quality polypropylene fabric
- Additional display in the control box
- Tree package, including
 - Cover (hydraulik tank, fuel tank, control box)
 - Tree package light 4 covers, piston rod (outrigger)
 - Cover (gear box)
- 8 flashlights (outriggers)
- 3 flashlights (turntable)
- 1 LED headlight (platform)
- Platform including platform support (900 x 800 mm)
- Platform including platform support (1500 x 800 mm)
- Platform including platform support (2000 x 800 mm)
- Lifting device (450 kg capacity)
 - Only in combination with additional display in the control box
- Copper strips, pivot point
- Platform ladder monitoring system with boom function cut-off
- TOP level 1

CONTACT

Product specifications are subject to change without notice or obligation, Photographs and drawings in this document are for illustrative purposes only. Refer to the appropriate Operator's Manual for

TEUPEN Maschinenbau GmbH

Marie-Curie-Str.13 Phone +49 2562 8161-0 48599 Gronau +49 2562 8161-888 Fax Germany E-mail mail@teupen.com

* Weight and dimensions may vary depending on options and accessories.

instructions on the proper use of this equipment. Failure to follow the appropriate Operator's Manual when using our equipment or to otherwise act irresponsibly may result in serious injury or death. The only warranty applicable to our equipment is the standard written warranty applicable to the particular product and sale and we make no other warranty, expressed or implied. Products and services listed may be trademarks, service marks or trade-names of TEUPEN Maschinenbau GmbH and/or its subsidiaries in the U.S.A. and many other countries. "TEUPEN", "Access redefined" and "LEO Series" are registered

